Fluticasone propionate HFA

Fluticasone propionate HFA with spacer and mask

Metered dose inhaler

120 puffs per inhaler







☐ 44 mcg

☐ 110 mcg

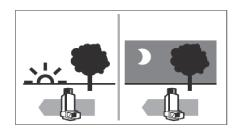
☐ 220mcg

Reasons for Taking This Medicine:

- To help reduce and prevent swelling in the lungs.
- This is a controller medicine and will not help if you are coughing, wheezing or have shortness of breath.
- This is a medicine that must be used each day.

How and when to take this medicine:

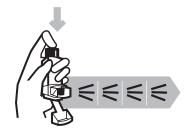
- Use a spacer and mask with this inhaler.
- Use 2 times each day 2 puffs in the morning and 2 puffs in the evening.





The **first time** you use a **new** inhaler.

- Shake and then push down on the inhaler 4 times to prime or waste the inhaler.
- Spray the medicine into the air.
- Dose counter should show: "120."



Use These Steps to Take the Medicine:

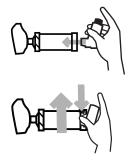
- 1 Place the <u>inhaler</u> in the end of spacer.
- 2 Shake well for 10 seconds.
- 3 Place mask tightly over the nose and mouth.
 - Push down on the inhaler.



- If the spacer has a nose valve (flap), you will see it move with each breath.
- Wait 1 minute.
- 6 Repeat steps 2-4 for second puff.



- Dry mouth
- Hoarse voice
- Sore throat
- Headache













Call the Doctor or Clinic If:

- You have white spots in the mouth, called thrush.
- You have questions about this medicine or how to use it.
- You are exposed to chickenpox or measles.
- You can see blood in your spit.

Important Things to Remember:

Important things to remember:

• Rinse your mouth out with water, brush teeth, or get a drink after every use. This can help avoid getting thrush.



Fill your mouth with water



Swish around the water



Spit out the water

- If you suddenly have trouble breathing, use your rescue inhaler, albuterol.
- Fluticasone propionate HFA may take a few weeks before it starts to work.
- Use this medicine until your doctor tells you to stop.
- Never put metal canister in water.
- Clean plastic holder each week:
- Fluticasone propionate HFA has a built-in counter; do not remove the metal canister. Use a cotton swab to clean the opening where the medicine sprays out of the canister.
- Clean spacer and mask each week:
- Soak in warm soapy water for 15 minutes.
- Run warm water through it, shake off water and set out to dry.
- Fluticasone propionate HFA has a dose counter to tell you when the inhaler is empty.
- Refill your inhaler when the dose counter shows: "020".

How to store:

- Store in a cool dry cabinet.
- Do not store in bathroom.
- Keep out of reach of young children even when the inhaler is for your child.

