MAQ Dashboards

Meaningful Use, Adoption, Quality

Accessing the MAQ Dashboard

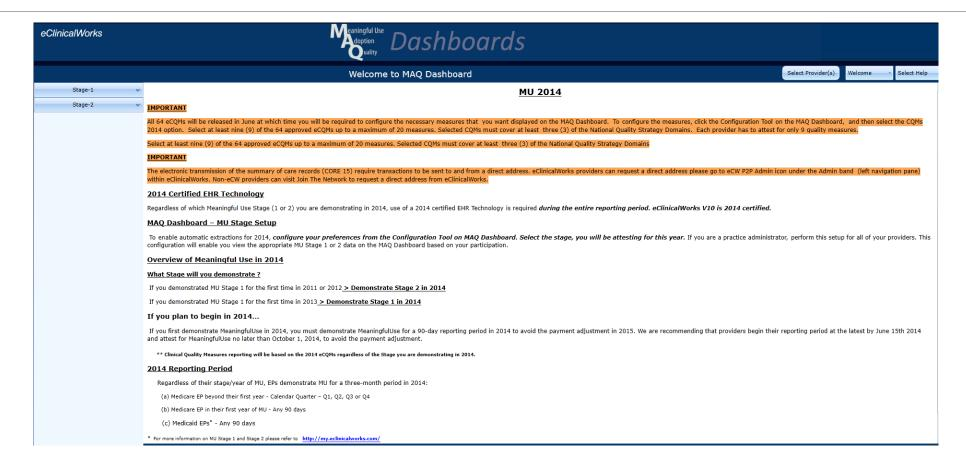
PROVIDERS & PRACTICE ADMINISTRATORS



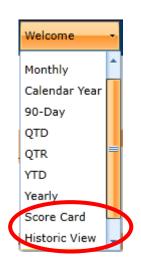
SUPPORT STAFF

🕲 eClir	nicalW	orks μ Dashboa ×
← →	G	https://mu.eclinicalworks.com/maqdashboards/
eС	Slir	nicalWorks
		Username: Password: Sign In

Welcome Screen

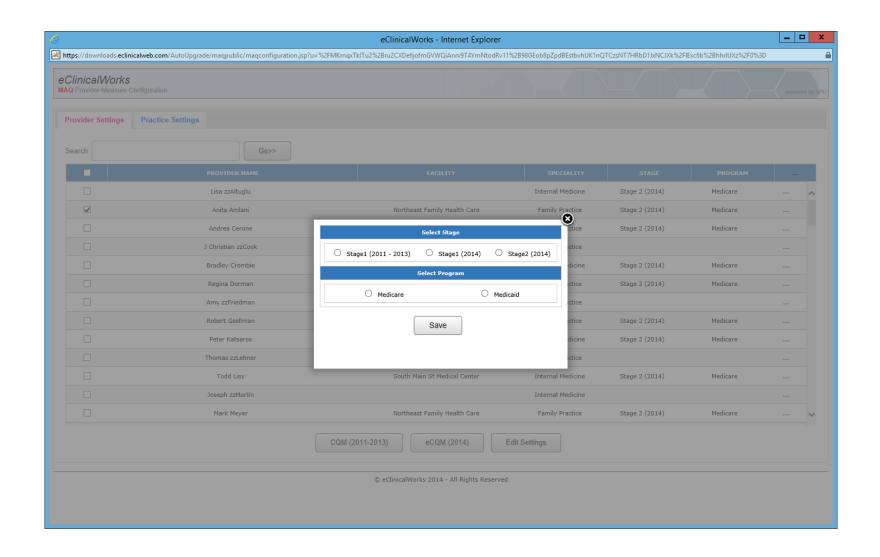


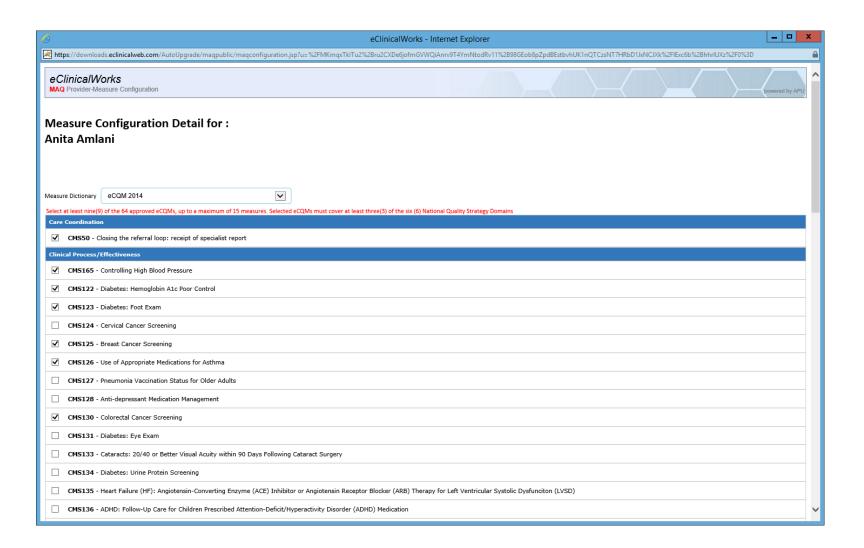
Step 1: Configure Providers





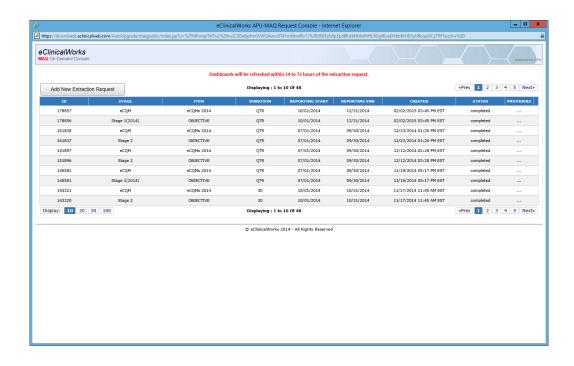
ClinicalWorks Provider-Measure Configuration	n			\rightarrow	_	power	red by Al
rovider Settings Practic	ce Settings						
earch	Go>>						
-	PROVIDER NAME	FACILITY	SPECIALITY	STAGE	PROGRAM		
	Lisa zzAltuglu		Internal Medicine	Stage 2 (2014)	Medicare		^
	Anita Amlani	Northeast Family Health Care	Family Practice	Stage 2 (2014)	Medicare		
	Andrea Cerone	Northampton Primary Care	Family Practice	Stage 2 (2014)	Medicare		
	J Christian zzCook	Austin Family Medicine	Family Practice				
	Bradley Crombie	Northeast Family Health Care	Internal Medicine	Stage 2 (2014)	Medicare		
	Regina Dorman	Northeast Family Health Care	Family Practice	Stage 2 (2014)	Medicare		
	Amy zzFriedman	Columbia Woods Medical Group	Family Practice				
	Robert Gsellman	Hearthstone Family Practice	Family Practice	Stage 2 (2014)	Medicare		
	Peter Katsaros	Columbia Woods Medical Group	Internal Medicine	Stage 2 (2014)	Medicare		
	Thomas zzLehner		Family Practice				
	Todd Lisy	South Main St Medical Center	Internal Medicine	Stage 2 (2014)	Medicare		
	Joseph zzMartin		Internal Medicine				
	Mark Meyer	Northeast Family Health Care	Family Practice	Stage 2 (2014)	Medicare		~
		CQM (2011-2013) eCQM (2014) E	dit Settings				
		© eClinicalWorks 2014 - All Rights Reserved					_

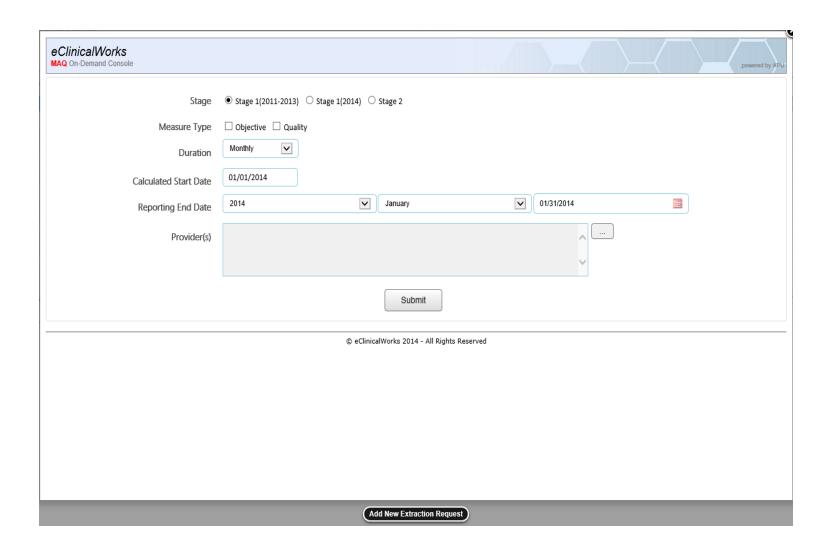


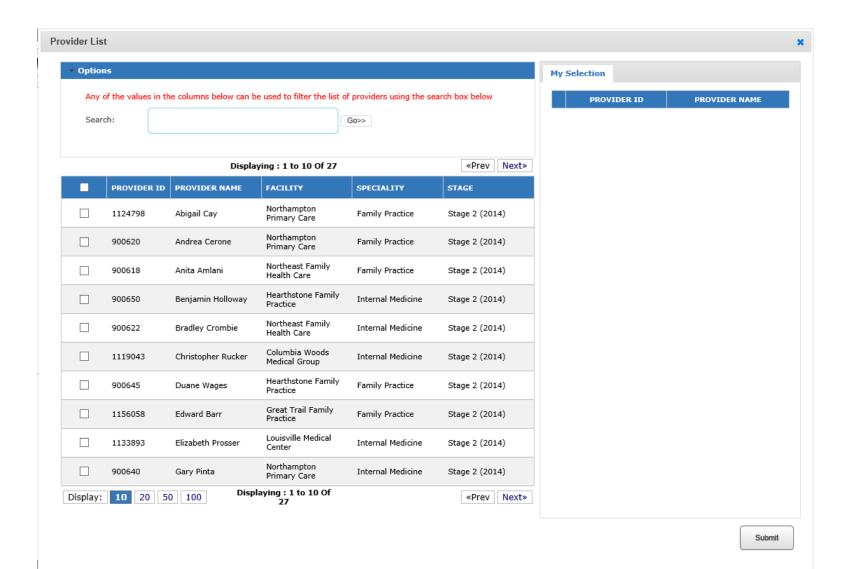


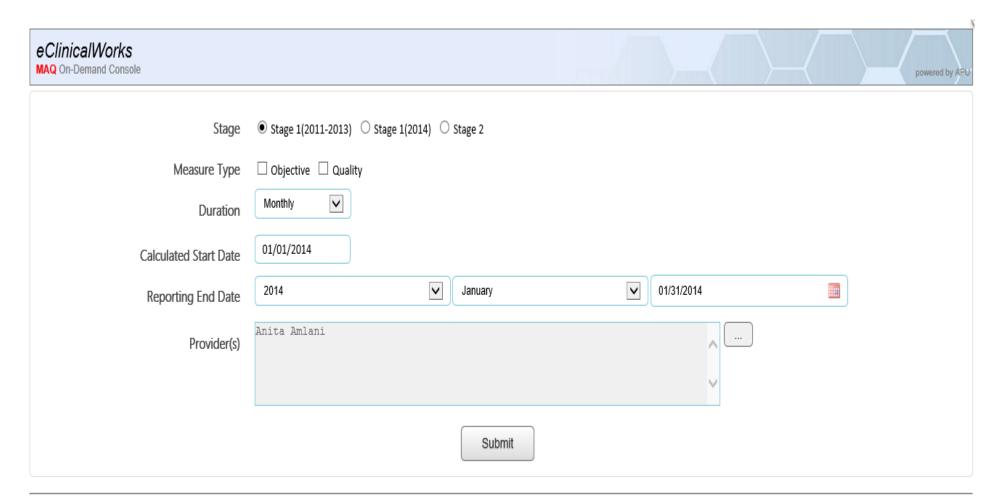
Step 2: Run Data Extraction







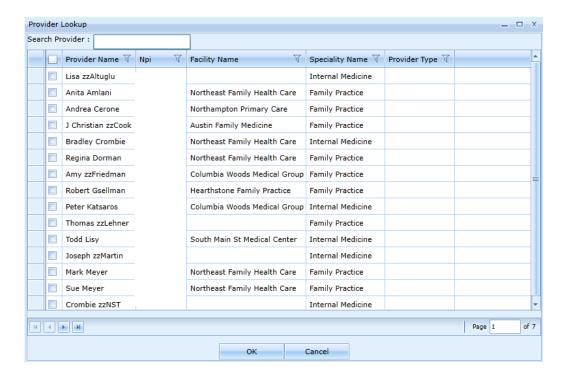




© eClinicalWorks 2014 - All Rights Reserved

Select Provider(s)



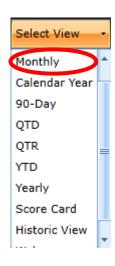


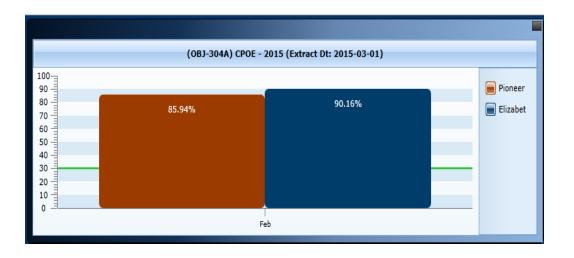
Select Meaningful Use Stage



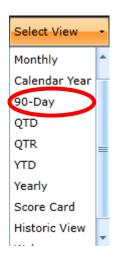


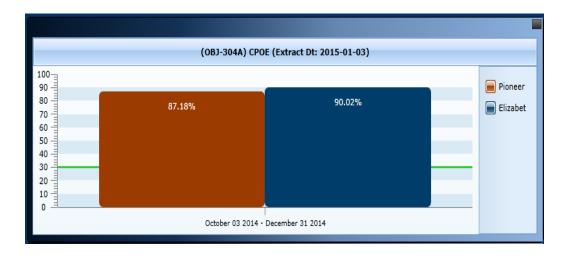
Select View / Monthly



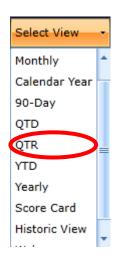


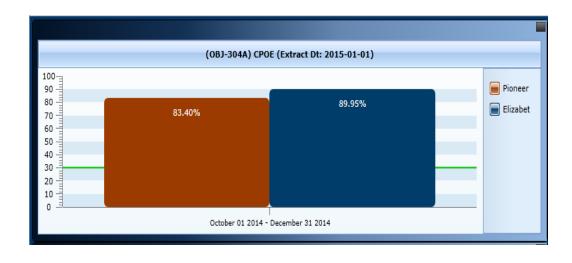
90-Days



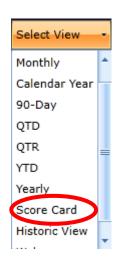


Quarter



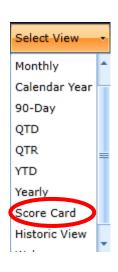


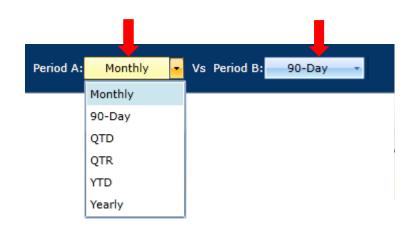
Score Card



			Measure Code				Numerator		Practice (Threshold %) Period A	Practice Denominator Period B	Practice Numerator Period B	Practice (Threshold %) Period B				
3	CPOE				OBJ	J-304A	377		324		85.94 (30)	1217	1061	87.1	8 (30)	
	ovider ame	Measure Code	Denominator	Provider Numera Period A	tor	Provider (Thresho Period A	ld %)	Provide Exclusion Period /	on Ex	ovider ception riod A	Provider Denominate Period B	Provider Numerator Period B	Provider (Threshold ^o Period B	%) E	xclusion	Provider Exception Period B
Eli	izabeth Prosser	OBJ-304A	193	174		90.16 (3	0)	0			591	532	90.02 (30)	0		
	CPOE - (altern	ate measure	<u>=</u>)		OBJ	J-304A1	512		512		100 (30)	1733	1733	100	(30)	
	ovider ame	Measure Code	Provider Denominator Period A	Provide Numer Period	ator	Provide (Thresh Period /	old %)	Provid Exclus Period	ion E	Provider Exception Period A	on Denomina	Provider tor Numerator Period B	Provider (Threshold Period B	%)	Provider Exclusion Period B	Provide Excepti Period
Eli	izabeth Prosser	OBJ-304A1	246	246		100 (30))	0			789	789	100 (30)		0	

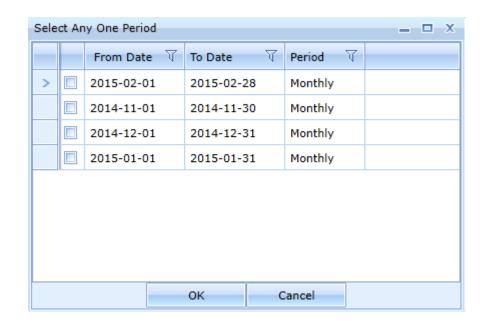
Changing Score Card Reporting Period





Changing Historic View Reporting Period





eCQMs



	eCQM Measures ** Click on % Scores for Patient list Period A:03-01-2015 to 03-31-2015 Period B:01-01-2015 to 03-31-2015	Measure Code	Practice Denominator Period A	Practice Numerator Period A	Practice (Threshold %) Period A	Practice Denominator Period B	Practice Numerator Period B	Practice (Threshold %) Period B
+	High-Risk Meds in the Elderly(1 count)	CMS156A	2331	772	33.12 (0)	5116	1767	34.54 (0)
+	High-Risk Meds in the Elderly(2 counts)	CMS156B	2331	350	15.02 (0)	5116	1024	20.02 (0)
+	Documentation of Current Meds	CMS68	6365	6319	99.28 (0)	18189	18070	99.35 (0)
+	Screening : Future Fall Risk	CMS139	2533	0	0 (0)	5537	0	0 (0)

Printing MAQ Dashboards



	Α	В	С	D	E	F	G	Н		J	K	L	М	N	0	Р	Q	R	S	Ţ
1	Practice N	Provider 1	Provider I	Provider S	Measure_	Measure I	Reporting	Reporting	Denomina	Numerato	Exclusion	Performa	Threshold	Reporting	Reporting	Denomina	Numerato	Exclusion	Performan	ce_Rate
2	Pioneer P	practice	CMS156A	High-Risk	3/1/2015	########	2331	772		33.12	0	1/1/2015	*********	5116	1767		34.54			
3	Pioneer P	practice	CMS156B	High-Risk	3/1/2015	########	2331	350		15.02	0	1/1/2015	*********	5116	1024		20.02			
4	Pioneer P	practice	CMS68	Documen	3/1/2015	########	6365	6319		99.28	0	1/1/2015	***************************************	18189	18070		99.35			
5	Pioneer P	practice	CMS139	Screening	3/1/2015	**********	2533	0		0	0	1/1/2015	***************************************	5537	0		0			
6	Pioneer P	Elizabeth	1.38E+09	Internal N	CMS156A	High-Risk	3/1/2015	#######################################	107	52	0	48.6	0	1/1/2015	**********	240	115	0	47.92	
7	Pioneer P	Elizabeth	1.38E+09	Internal N	CMS156B	High-Risk	3/1/2015	#########	107	19	0	17.76	0	1/1/2015	***********	240	65	0	27.08	
8	Pioneer P	Elizabeth	1.38E+09	Internal N	CMS68	Document	3/1/2015	**********	232	230	0	99.14	0	1/1/2015	**********	738	734	0	99.46	
9	Pioneer P	Elizabeth	1.38E+09	Internal N	CMS139	Screening	3/1/2015	#########	114	0	0	0	0	1/1/2015	**********	257	0	0	0	

eClinicalWorks

Practice Name: Pioneer Physicians Network Inc

Provider Name: Elizabeth Prosser NPI: 1376549212

	Report Start Date: 03/01/2015								Report Start Date: 01/01/2015					
		Report	End Date				Report End Date: 03/31/2015							
Measure Id	Measure Name	Den	Num	Exclusion	Per Rate	Threshold	Den	Num	Exclusion	Per Rate				
CMS156A	High-Risk Meds in the Elderly(1 count)	107	52	0	48.60	0.00	240	115	0	47.92				
CMS156B	High-Risk Meds in the Elderly(2 counts)	107	19	0	17.76	0.00	240	65	0	27.08				
CMS68	Documentation of Current Meds	232	230	0	99.14	0.00	738	734	0	99.46				
CMS139	Screening : Future Fall Risk	114	0	0	0.00	0.00	257	0	0	0.00				